



Sherle Wagner is recognized internationally as the premier source for luxury hardware and bath furnishings. We offer an ever expanding line of lighting, fine furniture, linens, textiles and wall coverings, to complement the timeless classics identified with the Sherle Wagner name. Our product range has grown and evolved while remaining consistent with the design and fabrication standards that have made us the leader in the industry since 1945.

Because all Sherle Wagner products are original, made by us from design inception to completion, the results are unparalleled. Our artisans use timeless old world techniques, so that every piece is truly matchless. The Sherle Wagner name is synonymous with luxury, characterized by fine detail, meticulous finishing and authenticity.

Sherle Wagner International was founded by a man with a passion for perfection and an eye for elegance, in a time when people were beginning to realize that the utilitarian did not have to mean the mundane. Mr. Wagner was devoted to the appreciation of art and architecture. He was, first and foremost, an artist. It was out of his astute understanding of aesthetics that the design concepts evolved which make Sherle Wagner International peerless in its field.

Explore the pages of this catalogue, keeping in mind that you are choosing the very best. We look forward to helping you make your personal selections which will enhance the beauty of your home for many years to come. Our staff is experienced in working with architects, designers and clients on projects of any scale.

Corporate Headquarters and Flagship Showroom

SHERLE WAGNER INTERNATIONAL
60 East 57th Street
New York, NY 10022
Telephone 212.758.3300
Facsimile 212.207.8010
www.sherlewagner.com

New York Chicago Washington DC Dania Dallas

Los Angeles Atlanta San Francisco Kuwait



THE CATALOG

BATH FITTINGS

METAL, CHINA, ONYX, SEMIPRECIOUS STONE

BASIN SETS

BAR SETS

Water Closet Fittings and Bidet Sets

Tub and Shower Systems

Wallmount Tub and Tub/Shower Sets

Deckmount Tub and Tub/Shower Sets

Pressure Balance Shower and Tub/Shower Systems

Thermostatic Shower Systems

Tub and Shower Components

BATH FIXTURES

China Fixtures: Hand Painted, Hand Decorated, Gold, Platinum

Basins

PEDESTAL LAVATORIES

Water Closets and Bidets

STONE FIXTURES: MARBLE, ONYX

PEDESTAL LAVATORIES

Tubs

Water Closet and Bidet Casings

Basins

Consoles

Counters and Counter Legs

VANITIES

Accessories

METAL, CHINA, ONYX, SEMIPRECIOUS STONE

Towel Bars and Shelves

Ноокѕ

TOWEL RINGS

Paper Holders

RECESSED SOAP/GRABS

TABLETOP

Medicine Cabinets and Metal Framed Mirrors

Towel Draper, Three-Tier Shelf and Bench

HARDWARE

Metal, China, Onyx, Semiprecious Stone

Door Levers

Door Knobs

Pulls

BACK PLATES AND PUSH PLATES

Hinges

Doorbells

Door Stops

Box Lock Covers

Flush Pulls

Thumb Turns and Latches

Keyhole Covers and Cylinder Covers

BAR PULLS

SWITCH PLATES AND OUTLET COVERS

LIGHTING

CEILING LIGHTS

Sconces

Wall Lights

FURNITURE

Beds

Tables and Desks

Dressers and Night Chests

Armoires and Étagères

UPHOLSTERY COLLECTION

Mirrors

Textiles

LINENS

BED LINENS

BATH LINENS

Loungewear

Wallcoverings

Wallpaper

TILES



Corporate Headquarters and Flagship Showroom

New York

Sherle Wagner International 60 East 57th Street New York, NY 10022 Telephone 212.758.3300 Facsimile 212.207.8010 www.sherlewagner.com

SHERLE WAGNER SHOWROOMS

Washington, D.C.

Sherle Wagner International Washington Design Center, Suite 606 300 D Street SW Washington, DC 20024 Telephone 202.863.3900 Facsimile 202.863.4066

DANIA

Sherle Wagner International
Design Center of the Americas, C-166
1855 Griffin Road
Dania, FL 33004
Telephone 954.927.1212
Facsimile 954.927.1232

CHICAGO

Sherle Wagner International Merchandise Mart 1623 Merchandise Mart Chicago, IL 60654 Telephone 312.464.9300 Facsimile 312.464.9302

Dallas

Sherle Wagner International
Dallas Design Center, Suite 736
1025 North Stemmons
Dallas, TX 75207
Telephone 214.747.7200
Facsimile 214.747.7202

REPRESENTATIVE SHOWROOMS

For addresses and contact information: www.sherlewagner.com



Finishes, Stones and Patterns



Butler Silver BS



Burnished Platinum BP



English Silver ES



Antique Pewter AP



Brushed Nickel BN



Brushed Chrome BC



Polished Nickel PN



Polished Chrome CP



Antique Gold AG



Flemish Patina FP



Gold Plate GP



English Patina EP



Oil Rubbed Brass OB



Verdi Antique VA



Satin Brass SB



Polished Brass PB

La Nuit, Annadale, and Bamboo



European Walnut A1



Bamboo Natural A2



French Walnut A3



Bamboo Mahogany A4



Antique Dutch Metal B1



Nubian B2



Red Antique Ming B3



Black and Red Shinto C1



Hand Burnished 22k D1

Sоно



Black Oak BO



Chocolate Mahogany CM



Macassar Ebony ME



Oak Ceruse OC

MARBLE SAMPLING





Brown Onyx BROX



Black Onyx BKOX



Pink Onyx PKOX



Green Onyx GROX



Rock Crystal RKCR



Amethyst AMET



Rose Quartz RSQU

Onyx and Semiprecious Stones



Chinoiserie 60



Floral Chinoiserie 61



Le Jardin 89



Light Blue



Blue









Sepia



Sage

HAND DECORATED CHINA PATTERNS

Acorn & Oakleaf 99



Greige/Taupe



Charcoal



Sepia



Sage on White



Garnet



Light Blue



Blue

GOLD AND PLATINUM



Acanthus 2



Imperial 9






Scroll 4



Renaissance 6



Greek Key 1



Ribbon & Reed 3




Rose Garland 11



Gold Leaves 25GP on White



Acorn & Oakleaf 12



English Ivy Lace 10



Platinum Leaves 25PL on Burnished Gold



Napoleanic Bee 7



Gold Leaves 25GP on Burnished Platinum



Fleur de Lis 5GP in Burnished Gold



Burnished Gold 14GP



Gold Accents 24GP



Burnished Gold



Burnished Platinum



Fleur de Lis 5PL in Burnished Platinum



Classic Lines 8 in Polished Platinum



Sand Burnished Platinum 15PL



Platinum Accents 24PL



Corporate Headquarters and Flagship Showroom

SHERLE WAGNER INTERNATIONAL
60 East 57th Street
New York, NY 10022
Telephone 212.758.3300
Facsimile 212.207.8010
www.sherlewagner.com



Sherle Wagner BATH

the feel is luxurious, the look is timeless

Every piece is a classic, whether sleek and direct or intricately detailed the beauty is in the quality



BATH FITTINGS

BASIN AND BAR SETS

Metal

Acanthus, Ribbon & Reed

Cut Crystal, Adam with C Spout

Renaissance, Adam with A Spout

French Rose, Classic

Louis Seize, Louis Petit

Cherub, Swan

Dolphin, Shell

Filigree, Melon

Contemporary Deckmount, Contemporary Wallmount

Harrison Collection

Grey Collection

Nouveau

Pyramid, Apollo

Ribbon & Reed Bar Set with A Bar Spout

Classic Bar Set with Classic C Bar Spout

Acanthus Bar Set with Acanthus Escutcheon Bar Spout

CHINA

Cover: 03 White China Lever with C Spout

04 White China, Platinum Accents

Delft, Le Jardin

Lotus, Floral Chinoiserie

Ming Blossom, Mums

Peaches, Summer Garden

Waterlilies, Garlands & Leaves

03 Sand China Lever with Classic C Bar Spout

for additional Patterns, see Finishes, Stones and Patterns

STONE

Black Onyx, Green Onyx

Brown Onyx, Pink Onyx

White Onyx, Rose Quartz

Rock Crystal, Amethyst

Rose Quartz Leaves, Rock Crystal Globe

Rose Quartz Swirl, Rock Crystal Pyramid

Lapis Lazuli, Brown Tiger Eye

Malachite, Jasper

Rhodochrosite, Blue Tiger Eye

Modern Collection

Black Onyx Lever Bar Set with Acanthus Escutcheon Bar Set

Rock Crystal Lever Bar Set with Smooth C Bar Spout

Basin sets available as Deckmount or Wallmount;

matching Bar, Water Closet and Bidet Fittings available in all designs

Tub and Shower Systems

Wallmount Tub and Tub/Shower Sets

Deckmount Tub and Tub/Shower Sets

Egg & Dart Rain Dome

Thermostatic Shower System Ensemble

Thermostatic and Pressure Balance Shower Systems

Wallmount Shower Heads

Rain Domes

Body Sprays and Rain Bars

Grab Bars, Hand Showers and Cradles, Diverters

Sherle Wagner is the premier name in bath design and manufacturing world wide. Richly imaginative and beautifully crafted, the Sherle Wagner bath is a reflection of your own good taste and individuality. Along with our classic pieces manufactured in our own facility, we offer an ever expanding line of products which are both innovative and beautifully proportioned. All production is done on a limited basis, resulting in a level of quality that would otherwise be impossible.

We will help you outfit your BATH with a fully integrated array of products, suitable for palatial homes or diminutive powder rooms. In case you do not find exactly what you want, we have extensive custom capabilities, and can meet the individual needs of the most discerning customer.

FITTINGS include Basin Sets, Bar Sets, Tub and Shower Systems and components, Water Closet and Bidet fittings.

FIXTURES include Basins, Pedestal Lavatories, Counters and Consoles, Water Closet and Bidets, Tubs and Vanities.


METAL Fittings and Fixtures are made of solid brass or bronze, hand chased and polished, and plated in a choice of sixteen finishes. The result is a jewelry quality product, in which surprising heft coexists with delicacy of design and detail.

CHINA Fittings and Fixtures are hand decorated by highly skilled and talented artists. Painted designs are applied in a multi-step process which involves hand penning and hand coloring. The platinum and 24k gold on painted designs, bands and solids are also applied by hand, fired and then hand burnished.

STONE Fittings and Fixtures come in selection of marbles, onyx and semiprecious stones. You will be surprised by the range of effects. The heft of a Tub carved from a solid block of stone, the subtle beauty of Rose Quartz paired with Gold, or the flash of Lapis Lazuli accented with Polished Nickel are examples of the wonderful possibilities.

Vanities fitted with Sherle Wagner Hardware, evolved from our La Nuit, Annadale, Bamboo Ming and Soho Furniture Collections. Our vanities are available in a choice of wood finishes, hand applied using a multi-step process to enhances the WOOD's natural richness and depth of color. To complete the ensemble, choose from an array of Stone Counter Tops, Basins and Basin Sets.

Please familiarize yourself with matching and complementary accessories, hardware, wall coverings, lighting, linens, textiles and furniture. All are produced to the exacting standards of quality that you have come to expect from Sherle Wagner.































 $D\ \text{O}\ \text{L}\ \text{P}\ \text{H}\ \text{I}\ \text{N}$ 0907 shown in Antique Gold













CONTEMPORARY

0923 shown in Polished Nickel



Contemporary

0923 Wallmount shown in English Patina











0991 shown in English Patina



GREY CROSS HANDLE SERIES II

0993 shown in Butler Silver



shown in Burnished Platinum







Basin sets available in all finishes









Bar sets available in all finishes; for specification refer to Price Book



1.17





Acanthus

0918 shown with Acanthus Escutcheon Bar Spout in Gold Plate

































 $\begin{tabular}{lll} & \begin{tabular}{lll} & \begin{tabular}{lll$















































Novem 2104



ECLIPSE 2112



Q u a d 2103






shown with Acanthus Escutcheon Bar Spout in Gold Plate















WALLMOUNT TUB/SHOWER SETS







Louis Seize Tub Set
0931
shown in Antique Pewter







 $\begin{array}{c} \textbf{Contemporary Tub Set} \\ & 0923 \\ & \text{shown in Antique Pewter} \end{array}$



C Wallmount Tub Spout
0821
shown in Antique Pewter



B Wallmount Tub Spout
0819
shown in Butler Silver



A Wallmount Tub Spout

0818
shown in Gold Plate







shown in Polished Chrome with Gold Plate Inserts also available with Stone Inserts 2120



Nouveau Tub Set

2015 shown with Knobs in Gold Plate also available with Levers 2010





shown in Brushed Nickel also available with Rock Crystal or Rose Quartz 2150 Pyramid or 2150 Swirl Inserts

Wallmount Tub/Shower Sets



Grey Wallmount Spout
0825
shown in English Patina



FILIGREE WALLMOUNT SPOUT

0823

shown in Gold Plate with Antique Gold Filigree available with matching or contrasting finishes

HARRISON TUB/SHOWER SET

0981

comes standard with Harrison Shower Head shown with Cross Handles in Antique Gold



DECKMOUNT TUB/SHOWER SETS



 $\begin{array}{c} \textbf{PEACHES} \ \ \textbf{Tub} \ \ \textbf{Set} \\ \text{O914} \\ \text{shown with Knobs and A Spout in Antique Gold} \end{array}$



Pyramid Tub Set

2050 shown in Burnished Platinum also available with Rock Crystal or Rose Quartz 2150 Pyramid or 2150 Swirl Inserts



APOLLO TUB SET 2020 shown in Brushed Nickel also available with Stone Inserts 2120





DECKMOUNT TUB/SHOWER SETS



GREY TUB SET
0990
shown with Lever Series I in Butler Silver



 $\begin{array}{c} \text{Harrison Tub Set} \\ \text{O981} \\ \text{shown with Cross Handles in Polished Nickel} \end{array}$





THERMOSTATIC SHOWER SYSTEM ENSEMBLE



RIBBON & REED RAIN BAR 0834 shown with Hexagon Bar and Rosettes in Gold Plate

Ribbon & Reed Thermostatic Control $$^{\text{TMO3}}$$ shown with SW Knob in Gold Plate

PRESSURE BALANCE AND THERMOSTATIC TRIM

SQUARE KNUCKLE

FRAME 1 shown as Thermostatic TM01 SW Knob with Plain Ring in Brushed Nickel

Acanthus

FRAME 2 shown as Pressure Balance PBS2 with Green Onyx Lever and Insert in Brushed Nickel





Вамвоо

FRAME 5 shown as Pressure Balance Tub/Shower PTS5 with Green Chinoiserie Lever and Insert, in Gold Plate




FRAME 6 shown as Thermostatic TMO6 SW Knob with Knurled Ring in Antique Gold





All Frame Styles available as Thermostatic or Pressure Balance Valve Trim

Wallmount Shower Heads





Tub and Shower Components





RIBBON & REED

FRAME 3 shown as Thermostatic TM03 SW Knob with Acanthus Ring in Polished Nickel

FILIGREE

FRAME 4 shown as Pressure Balance Shower PBS4 in Brushed Nickel and Gold Filigree





G_{REY}

FRAME 7 shown as Thermostatic TMO7 with Grey Cross Handle Series II in Brushed Nickel

Harrison

FRAME 8 shown as Pressure Balance Shower PBS8 in Antique Gold

All Frame Styles available as Thermostatic or Pressure Balance Valve Trim





BODY SPRAYS

RAIN BARS



GREY
0850
shown with Cylindrical Head
in Brushed Nickel

Harrison 0850 shown with Cylindrical Head in Brushed Nickel



RIBBON & REED

0834
shown with Hexagon Bar
and Rosettes
in Gold Plate

GREY
0845
shown with Cylindrical Bar
and Jets
in Antique Gold







SHERLE WAGNER INTERNATIONAL
60 East 57th Street
New York, NY 10022
Telephone 212.758.3300
Facsimile 212.207.8010
www.sherlewagner.com



Sherle Wagner BATH

the feel is luxurious, the look is timeless

Every piece is a classic, whether sleek and direct or intricately detailed the beauty is in the quality



BATH FIXTURES

CHINA FIXTURES

CHINA BASINS

Hand Painted

Chinoiserie, Floral Chinoiserie

Mums, Lotus

Ming Blossom

Peaches, Oriental Flowers, Summer Garden, Delft

Artichoke, Waterlilies, Garlands & Leaves, Poppies

Hand Decorated

Le Jardin, Acorn & Oakleaf

Banded Basins

Empire, Ribbon & Reed, Acanthus

Imperial, Renaissance, Classic Lines, Greek Key

Scroll, Fleur de Lis, English Ivy Lace, Napoleanic Bee

Rose Garland, Acorn Garland

Gold and Platinum Basins

Gold Accents, Platinum Accents

Polished Platinum, Burnished Gold

Burnished Gold, Burnished Platinum

Random Leaves

CHINA PEDESTAL LAVATORIES

Summer Garden, Green Chinoiserie, Waterlilies, Poppies

Classic China Pedestal

CHINA WATER CLOSET AND BIDETS

Blue Floral Chinoiserie, Green Mums

for additional Patterns, see Finishes, Stones and Patterns

STONE FIXTURES

PEDESTAL LAVATORIES - MARBLE, ONYX

Shell, Georgian, Tulip

Art Deco, Fluted, Modern, Dentil

Balustrade, Egg & Dart, Grecian

Tubs - Marble, Onyx

Clawfoot, Egg & Dart, Grecian (not shown)

WATER CLOSETS AND BIDET CASINGS - MARBLE, ONYX

Scroll & Flourish, Georgian

Egg & Dart, Grecian (not shown)

Vessels and Basins

Egg & Dart, Grecian (not shown), Conical

Georgian, Scalloped

Oval, Hexagon

Consoles, Counters, Counter Legs

Semiprecious Stone and Marble Counters

Bamboo and Reeded Consoles

Counter Legs

VANITIES

Annadale

La Nuit

Bamboo Ming

SoHo

Sherle Wagner is the premier name in bath design and manufacturing world wide. Richly imaginative and beautifully crafted, the Sherle Wagner bath is a reflection of your own good taste and individuality. Along with our classic pieces, still produced in our own facility, we offer an ever expanding line of products which are both innovative and beautifully proportioned. All production is done on a limited basis, resulting in a level of quality that would otherwise be impossible.

We will help you outfit your BATH with a fully integrated array of products, suitable for palatial homes or diminutive powder rooms. In case you do not find exactly what you want, we have extensive custom capabilities, and can meet the individual needs of the most discerning customer.

FITTINGS include Basin Sets, Bar Sets, Tub and Shower Systems and components, Water Closet and Bidet fittings.

FIXTURES include Basins, Pedestals, Counters and Consoles, Water Closets and Bidets, Tubs and Vanities.


METAL Fittings and Fixtures are made of solid brass or bronze, hand chased and polished, and plated in a choice of sixteen finishes. The result is a jewelry quality product, enhanced by delicacy of design and detail.

CHINA Fittings and Fixtures are hand decorated by highly skilled and talented artists. Painted designs are applied in a multi-step process which involves hand penning and hand coloring. The platinum and 24k gold on painted designs, bands and solids are also applied by hand, fired and then hand burnished.

STONE Fittings and Fixtures come in a selection of marbles, onyx and semiprecious stones. You will be surprised by the range of effects. The heft of a Tub carved from a solid block of stone, the subtle beauty of Rose Quartz paired with Gold, or the flash of Lapis Lazuli accented with Polished Nickel are examples of the wonderful possibilities.

Vanities fitted with Sherle Wagner Hardware, evolved from our La Nuit, Annadale, Bamboo Ming and Soho Furniture Collections. Our vanities are available in a choice of wood finishes, hand applied using a multi-step process to enhances the WOOD's natural richness and depth of color. To complete the ensemble, choose from an array of Stone Counter Tops, Basins and Basin Sets.

Please familiarize yourself with matching and complementary accessories, hardware, wall coverings, lighting, linens, textiles and furniture. All are produced to the exacting standards of quality that you have come to expect from Sherle Wagner.







































 $G\, \text{A}\, \text{R}\, \text{L}\, \text{A}\, \text{N}\, \text{D}\, \text{S} \quad \& \quad L\, \text{E}\, \text{A}\, \text{V}\, \text{E}\, \text{S} \\ \text{shown on UE12 Basin} \\ \text{Knob Basin Set with C Spout in Butler Silver}$



 $Poppies \\ shown on UE12 \ Basin \\ Knob \ Basin \ Set \ with \ C \ Spout \ in \ Gold \ Plate$























shown in Burnished Gold on UE15 Basin Cut Crystal Basin Set in Gold Plate

















5.21








GOLD AND PLATINUM BASINS











WATER CLOSETS AND BIDETS



BLUE FLORAL CHINOISERIE
0235 Bidet
Lever Set in Gold Plate




0234 Water Closet Trip Lever in Gold Plate



GREEN MUMS
0235 Bidet
Lever Set in Gold Plate



0234 Water Closet Trip Lever in Gold Plate







SHELL COUNTER
0211 Pedestal shown in Honey Onyx
Lever Basin Set with A Spout in Gold Plate



Tulip
0221 Pedestal shown in Rosa du Monte Marble
Louis Seize Basin Set in Oil Rubbed Brass



GEORGIAN
0241 Pedestal shown in Pink Onyx
Lever Basin Set with B Spout in Antique Gold



1 U L I P
0221 Pedestal shown in Verdi Viana Marble
Renaissance Basin Set in Flemish Patina

WATER CLOSET AND BIDET CASINGS



0212 Water Closet Casing in Rose Aurora Marble Rose Quartz Trip Lever in Gold Plate, Gold Leaf Lid 0238



0212 Bidet Casing in Rose Aurora Marble Rose Quartz Lever Set in Gold Plate



O E O R G I A N

0241 Water Closet Casing in Rose Aurora Marble
Rock Crystal Leaves Trip Lever in Butler Silver, Silver Leaf Lid 0237



0241 Bidet Casing in Rose Aurora Marble Rock Crystal Leaves Lever Set in Butler Silver







for Stone selections, sizes and dimensions refer to Price Book



Rose Aurora Marble 0292 Tub shown with Claw Feet



CALACATTA MARBLE
0292 Tub
shown with Claw Feet





Brown Onyx 0294 Tub



BLACK MARBLE
0294 Tub





















Malachite Counter 0249 shown with Lever Basin Set in Gold Plate, OE3 Basin in Burnished Gold

Sherle Wagner Accessories, Lighting, Linens and Loungewear









FOOTED LEG
4758 in Butler Silver shown on Counter

Crystal Leg 4750 in Butler Silver

BLOCK TOP TAPERED LEG 4756 in Butler Silver

Bamboo Leg

4757 in Polished Nickel

Modern Leg

4759 in Polished Chrome with Brushed Chrome

GREY LEG

4762 in Antique Gold

RIBBON & REED LEG

4753 in Antique Gold

REEDED LEG

4760 in Gold Plate

Tapered Leg


4755 in Gold Plate

EMPIRE FILIGREE LEG

4754 in Gold Plate with Burnished Platinum Filigree also available without Filigree 4751

Legs available in all finishes









Annadale Étagère 5500ET shown in European Walnut





SMALL VANITY
5500VNSM
shown in European Walnut
with Rojo Levanto counter







SMALL BREAKFRONT VANITY

5310VNSM shown in French Walnut with Rojo Alicante counter also available: Large



MEDIUM VANITY

5300VNMD shown in Bamboo Mahogany with Rosa Levanto counter also available: Small and Double



Elliptical Bevelled Mirror 6010MR Shown in Chocolate Mahogany



SMALL ÉTAGÈRE 6000ET Shown in Macassar Ebony



Large Bevelled Mirror 6000MRLG shown in Macassar Ebony







Double Vanity
6000VNDB
shown in Chocolate Mahogany
with Beige Limestone counter



ARM CHAIR
6000AC
shown in Chocolate Mahogany
also available: Side Chair



SHERLE WAGNER INTERNATIONAL
60 East 57th Street
New York, NY 10022
Telephone 212.758.3300
Facsimile 212.207.8010
www.sherlewagner.com



Sherle Wagner ACCESSORIES complete the inspired bath with a flourish Harmonizing perfectly with the innovative environment creating a stunning success



ACCESSORIES

Ensembles

Acanthus

RIBBON & REED

GREY

Harrison

Nouveau

HAND DECORATED CHINA

Onyx

MALACHITE

Rose Quartz

TOWEL BARS AND SHELVES

Ноокѕ

Towel Rings

SURFACEMOUNT PAPER HOLDERS

RECESSED PAPER HOLDERS AND SOAP/GRABS

METAL AND CUT CRYSTAL SOAP DISHES

HARRISON AND GREY TABLE TOP ACCESSORIES

STONE TABLE TOP ACCESSORIES

HAND DECORATED CHINA ACCESSORIES

MEDICINE CABINETS AND MIRRORS

Water Nymph Towel Bar and Self

REEDED ACCESSORIES

Louis XVI Towel Draper

Louis XVI Three-Tier Shelf

REEDED BENCH

Sherle Wagner ACCESSORIES are an integral part of the ideal bath and include a full complement of beautiful and practical objects, providing the perfect accompaniment to our fittings and fixtures. Entirely coordinated lines include towel rings, towel bars and shelves, mirrors and medicine cabinets, paper holders, hooks, tumblers, tissue boxes and wastebaskets.

Hand chased and polished, all METAL parts are made of solid brass or bronze and are plated in a choice of sixteen finishes. The result is a jewelry quality product, enhance by delicacy of design and detail.

The authenticity of HAND PAINTED CHINA cannot be replicated. Our artists, all talented and highly skilled, paint the designs in a multi-step process which involves hand penning and hand coloring. Platinum and 24k gold are also applied by hand, fired and then hand burnished.

Stone Accessories come in ONYX and SEMIPRECIOUS STONES. You will be surprised by the range of effects, especially when combined with our fittings and fixtures.

We look forward to helping you select from a fully integrated array of products to enhance your home, making it a reflection of your personal taste and style. In case you do not find exactly what you want, we have extensive custom capabilities, and can meet the individual needs of the most discerning customer.













Tumbler Holder
3200


Recessed Paper Holder

3515

shown in Antique Gold; available in all finishes

SCALLOP SHELL WALLMOUNT SOAP DISH







shown in Brushed Nickel; available in all finishes



SUMMER GARDEN



Wastebasket

3359



SHELL SOAP DISH 3347 Small/3348 Large

Tumbler

3351

MALACHITE



Rose Quartz







ACANTHUS
3669S/Towel Bar 3669
shown in Oil Rubbed Brass



Knurled

3695/Shelf 3695S shown with White China in Oil Rubbed Brass Inserts: Metal, China or Stone

RIBBON & REED 3686/Shelf 3686S shown in Gold Plate

Louis XVI 3660/Shelf 3661 shown in Gold Plate

Swan 3670/Shelf 3671 shown in Gold Plate



Scandia

3697/Shelf 3697S shown in Antique Pewter

FILIGREE

3663/Shelf 3664 shown in Brushed Chrome/Gold Plate

Contemporary

3693/Shelf 3693S shown in Brushed Nickel









Towel Rings and Surfacemount Paper Holders



Acanthus

FILIGREE

3536 shown in Antique Gold

3534 shown in Butler Silver

3519 shown in Gold Plate



MELON 3532 shown in Brushed Nickel



FILIGREE 3519 shown in Brushed Chrome with Gold Plate Filigree



GREY 3526 shown in Antique Gold



SWIRL/PYRAMID INSERT
3545
shown with Rock Crystal Swirl
in Brushed Nickel



Harrison 3525 shown in Polished Nickel



Knurled 3535 shown with White China Insert in Oil Rubbed Brass



3535 shown with Blue Tiger Eye Insert in Brushed Nickel

RECESSED PAPER HOLDERS AND SOAP/GRABS



Acanthus 3513/3332 Soap/Grab shown as Paper Holder in Brushed Nickel



FILIGREE 3336/3517 Paper Holder shown as Soap/Grab in Gold Plate



BAMBOO 3345/3521 Paper Holder shown as Soap/Grab in Brushed Nickel



CHINA with Blue Chinoiserie 3540 shown as Paper Holder in Gold Plate



REEDED WITH ROSETTE 3523/3343 Soap/Grab shown as Paper Holder in Butler Silver



RIBBON & REED 3515/3338 Soap/Grab shown as Paper Holder in Gold Plate



CHINA with Delft 3363 shown as Soap/Grab in Brushed Nickel



SQUARE KNUCKLE 3306/3507 Paper Holder shown as Soap/Grab in Gold Plate







BURNISHED GOLD



BURNISHED PLATINUM












Louis XVI Three-Tier Shelf 4691





SHERLE WAGNER INTERNATIONAL
60 East 57th Street
New York, NY 10022
Telephone 212.758.3300
Facsimile 212.207.8010
www.sherlewagner.com



Sherle Wagner HARDWARE
where form meets function, flawlessly
Sherle Wagner hardware works beautifully in every room
turning the ordinary into the exquisite



HARDWARE

Ensembles

Metal

CHINA

Onyx

SEMIPRECIOUS STONE

Door Levers

Door Knobs

CABINET AND DRAWER PULLS

Modern Hardware

Door Levers

Door Knobs

Pulls

PUSH PLATES AND BACK PLATES

HINGES

Door Bells

Door Stops

Box Lock Covers

Flush Pulls

LATCHES

Cylinder and Keyhole Covers

Thumb Turns

BAR PULLS

SWITCH PLATES AND OUTLET COVERS

Nothing can match the look of Sherle Wagner HARDWARE except perhaps the feel of it in the hand. The range of choices is truly impressive, the combinations of styles, materials and finishes literally unlimited. Door, cabinet and furniture hardware, pulls and switch plates, coordinate with the entire Sherle Wagner line.

Along with our classic pieces manufactured in our own facility, we offer an ever expanding line, innovative and beautifully proportioned. All production is done on a limited basis, resulting in a level of quality that would otherwise be impossible.

Hand chased and polished, all METAL parts are made of solid brass or bronze and are plated in a choice of sixteen finishes. The result is a jewelry quality product, enhanced by delicacy of design and detail.

The authenticity of HAND PAINTED CHINA cannot be replicated. Our artists, all talented and highly skilled, paint the designs in a multi-step process which involves hand penning and hand coloring. Platinum and 24K gold are applied by hand, fired and then hand burnished.

Stone bath fittings come in ONYX and SEMIPRECIOUS STONES, and you will be surprised by the range of effects. A carved Rose Quartz Leaf design paired with Gold, or the flash of Lapis Lazuli and Polished Nickel are examples of the wonderful possibilities.

We look forward to helping you select from a fully integrated array of products to enhance your home, making it a reflection of your personal taste and style. In case you do not find exactly what you want, we have extensive custom capabilities, and can meet the individual needs of the most discerning customers.

















Ribbon & Reed II 0050 shown in Antique Gold



Louis Seize 0063 shown in Antique Pewter



Ribbon & Reed III 0065 shown in Gold Plate



Ribbon & Reed 1055 shown in English Silver



Acanthus Leaf 1024 shown in Butler Silver



CLASSIC 1023 shown in Brushed Nickel



Empire 1025 shown in Antique Gold



Garland 1014 shown in Antique Gold



Lattice II 0091 shown in Antique Gold



Fan 0057 shown in Gold Plate



Renaissance 0066 shown in Butler Silver



Cut Crystal 0059 shown in Butler Silver



LATTICE 0087 shown in Antique Gold



Swan 0064 shown in Gold Plate





Rococo 1008 shown in Butler Silver





Adam 1075 shown in Butler Silver

Ribbon & Reed II Lever Lattice Push Plate in Gold Plate



Criss Cross 0089 shown in Gold Plate



LATTICE III 0088 shown in Gold Plate



Nouveau 1102 shown in Butler Silver



 $\begin{array}{c} \text{Grey Series I} \ \text{0031} \\ \text{shown in English Patina} \end{array}$



GREY SERIES II 0033 shown in English Silver



Harrison 0035 shown in Polished Nickel



Pyramid 2050 shown in Brushed Nickel

CHINA 1029



shown with Blue Ming Blossom in Brushed Nickel



shown with Green Floral Chinoiserie in Gold Plate



shown with Summer Garden in Gold Plate



shown with Green Lotus in Polished Nickel

Onyx 1029



shown with White Onyx in Oil Rubbed Brass



shown with Pink Onyx in Gold Plate



shown with Green Onyx in Polished Nickel



shown with Brown Onyx in Gold Plate



shown Black Onyx in Gold Plate

SEMIPRECIOUS STONE 1029



shown with Rose Quartz in Butler Silver



shown with Rock Crystal in Gold Plate



shown with Amethyst in Butler Silver

LEAVES 1040



shown with Rose Quartz in Antique Gold



shown with Rock Crystal in Butler Silver

SEMIPRECIOUS STONE 1029



shown with Lapis Lazuli in Burnished Platinum



shown with Brown Tiger Eye in Gold Plate



shown with Blue Tiger Eye in Butler Silver



shown with Malachite in Gold Plate



shown with Jasper in Gold Plate



shown with Rhodochrosite in Antique Gold

$S\,w\,\text{irl and}\,\,P\,\text{yramid}\,\,{}_{2\,\text{i}\,\text{5}}\,\circ$



 $Swirl\ 2150$ shown with Rose Quartz in Gold Plate also available in Rock Crystal



Pyramid 2150 shown with Rose Quartz in Gold Plate also available in Rock Crystal



Louis XVI 3¹/₂" 0076 shown in Gold Plate



Louis Petite
0073
shown in Butler Silver



Ribbon 1011 shown in Antique Gold



Floral Ribbon & Reed 0075 shown in Brushed Nickel



FRENCH KOSE 0078 shown in Antique Gold





Edwardian 1022 shown in Butler Silver



Round Leaf 1073 shown in Brushed Nickel



ACANTHUS 0077 shown in Gold Plate



Daisy 1021 shown in Gold Plate



 $\begin{array}{c} \textbf{Forget-Me-Not} \\ \textbf{1072} \\ \textbf{shown in Antique Gold} \end{array}$



ZINNIA 1078 shown in Brushed Nickel



Oval Leaf 1076 shown in Antique Gold







Berries & Leaves 1081 shown in Butler Silver



Rococo 0074 shown in Gold Plate



BEADED ROCOCO shown in Gold Plate



Rope 1009 shown in Butler Silver



Swirl0093 shown in Brushed Nickel



OVAL BEADED 0054 shown in Butler Silver



shown in Antique Gold



RIBBON & REED shown in Butler Silver



SHELL 1082 shown in Gold Plate



GRAPE 1015 shown in Gold Plate



Grey 0016 shown in Flemish Patina

1099 shown in Butler Silver



 $M{\tt ELON}$ 0010 shown in Gold Plate



Imperial shown in Antique Gold

 ${\tt Pagoda}$

shown in Gold Plate

1066



Art Nouveau 1100 shown in Antique Gold



FILIGREE 0069 shown in Brushed Chrome with Gold Plate

HAND DECORATED CHINA DOOR KNOBS

CHINA 1097



Gold Accents on 04 Knob



Peaches



GREEN LOTUS



GREEN MUMS



Delft



Artichoke



Switch Plate 0470



Door Lever 1029 shown with Floral Chinoiserie

KNURLED 1065





Rock Crystal Globe Knob Grecian Back Plate in Antique Gold

G L O B E 1098



shown with Rose Quartz in Antique Gold



shown with Rock Crystal in Butler Silver

Leaves 1044



shown with Rose Quartz in Gold Plate



shown with Rock Crystal in Gold Plate



shown with Malachite in Gold Plate



shown with Lapis Lazuli in Gold Plate





Melon 0020

Sphere 0021



Вамвоо 0022



Octagon 0023



Diamond 0024







Oval 0026





CORNUCOPIA DROP PULL 1074



Cherry Blossom 1056 11/4"h



CHERUB 1043 1 1/2"



Dolphin 0001 21/4"h



Louis XVI 0060 shown with Cut Crystal



PINEAPPLE 1001 shown with Cut Crystal



Classic 1067 11/4"



Beaded Rococo 1077 11/4", 13/4"



SWIRL 0056 13/4"h



AESTHETIC

 $$M{\,\mbox{u}}{\rm M}$$ 1057 $$1^{1}\!/\!_{2}{}^{"}$$ shown with 1058 Back Plate



0015 1³/₄"h, 2"h



Acanthus II

1042

1 1/4 11

Contemporary 0005 11/4"h



Forget-Me-Not

1072

1 1/4" h, 1 1/2" h

Oval Acanthus 0044 11/4"h



RIBBON & REED ROSETTE 1052 11/4"



RENAISSANCE 0061 shown with Cut Crystal



Oval Dahlia 0014 1½"h, 1½"h



Filigree Rosette 0067 $_{^{7/8}"}$



Louis Seize 1069 11/4"



Art Nouveau
1101
13/8"



Scandia 0003



GREY SERIES I 0006 3/4"





GREY SERIES II 0008 1", 1 1/4"



GREY SERIES III



0007 3/4", 1", 11/4"



Harrison I 0019 3/4"



HARRISON II 0009 11/4" shown with Back Plate



Melon 0030 7/8", 1 1/4"



Bamboo Ming 2811 13/8"



Pagoda 1066 1", 11/4", 13/4"



CONCENTRIC CIRCLES 1033 1", 1 1/4", 1 1/2", 1 3/4"



 G_{REY} 0016 11/8"h, 13/8"h, 17/8"h



BEADED METAL INSERT 2050 11/4"



Tangent 1091 11/4"



PLATINUM ACCENTS shown on 04 Pull



WHITE shown on 03 Pull



GARLANDS & LEAVES



PEACHES



Mumsshown in Green



POPPIES



Chinoiserie shown in Blue




Delft



ARTICHOKE



MING BLOSSOM shown in Yellow










Apollo Door Lever 2120 shown with Brown Tiger Eye on 2002 Back Plate in Polished Nickel



Novem Door Knob 2004 shown with 2002 Back Plate in Polished Chrome



Novem Door Knob 2104 shown with Malachite on 2002 Back Plate in Brushed Nickel



Nouveau Door Lever 2010 shown on 2002 Back Plate in Polished Chrome



Nouveau Door Knob 2015 shown on 2002 Back Plate in Polished Nickel



QUAD DOOR KNOB 2103 shown with Lapis Lazuli on 2002 Back Plate in Brushed Nickel

BAR PULLS



Soho Bar Pull 2110 shown with Malachite in Polished Nickel



Soho Bar Pull 2110 shown with Rock Crystal in Polished Nickel

PULLS



QUAD 2003A shown in Gold Plate



Novem 2104A shown with Lapis Lazuli in Brushed Nickel



Novem 2004A shown in Gold Plate



QUAD 2103A shown with Brown Tiger Eye in Brushed Nickel



SATURN DOOR KNOB
2106
shown with Malachite
on 2002 Back Plate
in Polished Chrome



SATURN DOOR KNOB
2106
on 2002 Back Plate
in Polished Chrome



Cosmos Door Lever 2108 shown with Malachite on 2000 Back Plate



Molecule Door Knob 2005 shown on 2002 Back Plate in Polished Nickel



Molecule Door Knob 2005 shown on 2000 Back Plate in Polished Nickel



Eclipse Door Knob 2112 shown with Brown Tiger Eye on 2000 Back Plate in Brushed Nickel

PULLS



Molecule 2005A shown in Polished Nickel



AURORA 2040A shown in Gold Plate



ECLIPSE 2112A shown with Jasper in Brushed Nickel




SATURN 2106A shown with Malachite in Brushed Nickel



in Polished Nickel

SATURN 2006A shown in Brushed Nickel





Acanthus 1086 shown in Gold Plate and Brushed Nickel



Ribbon & Reed 1084 shown in Butler Silver and Gold Plate



PINE CONE 1104 shown in Gold Plate



Garland & Wreath 0083 shown in Gold Plate and Butler Silver



Fan 0084 shown in Gold Plate and Butler Silver



Louis Seize 0085 shown in Gold Plate and Butler Silver





Garland 6"
1016
shown in Gold Plate and Butler Silver



EMPIRE 7¹/₂"
1010
shown in Antique Gold and Gold Plate
specify Left or Right Hand

Door Bells



CORNUCOPIA 0031 shown in Oil Rubbed Brass



Acanthus 1049 shown in Butler Silver



RIBBON & REED 1088 shown in Gold Plate



Door Knob 1050 shown in Butler Silver

Door Stops



BASEBOARD 2918 shown with Acanthus Backplate in Antique Gold



FLOOR MOUNT 2919 shown with Acanthus Backplate in Oil Rubbed Brass



RIBBON & REED 1037 8" shown in Butler Silver



Louis Seize 1036 71/8" shown in Oil Rubbed Brass



Renaissance 0096 6"/0097 8" shown in Butler Silver



PINEAPPLE 1006 81/2" shown in Gold Plate



 $\begin{array}{c} \textbf{ACORN} \\ \textbf{1004} \quad \textbf{5}^{1} \hspace{-0.5mm} \text{/} \textbf{2}^{\prime \prime} \\ \textbf{shown in Gold Plate} \end{array}$



Garland 1017 6" shown in Butler Silver



Louis Seize Cabinet 1036 4" shown in Oil Rubbed Brass

THUMB TURNS





Grey 0011 shown in English Patina

most Pulls can be used as Thumb Turns



French Rose 1028 shown in Butler Silver



Oval Acanthus 0062 shown in Butler Silver



MELON 1027 shown in Butler Silver



RIBBON & REED 0058 shown in Gold Plate

KEYHOLE COVERS



Cylinder Cover 0052 shown in Butler Silver



Empire 2809 shown in Antique Gold



Ribbon & Reed 0080 shown in Gold Plate



GRAPE 0082 shown in Gold Plate

OVAL LEAF 0081 shown in Butler Silver



Acanthus 1070 shown with 0073 Knob in Butler Silver



Beaded 1071 shown with 0055 Knob in Gold Plate

Flush Pulls



RIBBON & REED shown in Gold Plate

0099

shown in Brushed Nickel





LATCHES



shown in Gold Plate



Rococo

shown in Butler Silver

1005 shown in Gold Plate

Switch Plates and Outlet Covers









Acanthus 0459

GRAPES 0458















Beaded 0464





CLASSIC 0470 shown with Malachite and Blue Ming China Inserts



SHERLE WAGNER INTERNATIONAL
60 East 57th Street
New York, NY 10022
Telephone 212.758.3300
Facsimile 212.207.8010
www.sherlewagner.com



Sherle Wagner LIGHTING
brings brilliance to every room
Stylish, whimsical, traditional, Sherle Wagner lighting fixtures
illuminate the beauty of any setting



LIGHTING

CRYSTAL SCONCE COLLECTION

CHINOISERIE

Birds

FLORALS

SCROLL & CRYSTAL

BEADED CRYSTAL COLLECTION

CEILING LIGHTS

Sconces

Chandeliers

CEILING LIGHTS

Egg & Dart Ceiling Lights

KNURLED CEILING LIGHT

Beaded Lights

Oval

Round

PANEL LIGHTS

REEDED WITH ROSETTE

Square Knuckle

Вамвоо

METAL SCONCES

Chinoiserie

SWAN AND IMPERIAL SWAN

WOODEN SCONCES

TORCH: SINGLE AND DOUBLE

GEORGE III

Concordia

Acorn & Oakleaf

SWAG & CORD

GARLAND


TASSELS

Sherle Wagner LIGHTING enhances the beauty of your home while reflecting your own good taste and personal style.

Crystal Wall Lights, Ceiling Lights and Chandeliers, adorned with sparkling faceted beads, flowers, leaves, birds and figures, are available in gold and silver. Cut Crystal Ceiling Lights and Panel Lights come in a selection of styles and sizes, and are available in all Sherle Wagner metal finishes.

Chinoiserie and Swan Sconces are made of solid brass, hand chased and polished, and are available in all Sherle Wagner metal finishes. The result is a jewelry quality product, full of exquisite and delicate detail.

Wooden Sconces are available in a variety of motifs, in Gold and Silver Florentine finishes.









7117









Crystal Dome Ceiling Light 7120



Crystal Ceiling Light 7123



Crystal Basket Sconce 7121







Oval Crystal Beaded Light
7113 6"x10" 7100 5"x8"
ceiling or sconce
available in French Gold or French Silver



ROUND CRYSTAL BEADED LIGHT
7108 8" 7110 10" 7112 12"
ceiling or sconce
available in French Gold or French Silver

PANEL LIGHTS

available in 16" 2 bulb capacity, 27" 4 bulb capacity and 38" 6 bulb capacity with Beaded or Frosted Glass Panels; Frames available in all finishes



Reeded with Rosette

shown: 16" Frame in Gold Plate with Crystal Beaded Panels



SQUARE KNUCKLE

shown: 27" Frame in Gold Plate with Frosted Glass Panels



Вамвоо 7151

shown: 38" Frame in Polished Nickel with Frosted Glass Panels















SHERLE WAGNER INTERNATIONAL
60 East 57th Street
New York, NY 10022
Telephone 212.758.3300
Facsimile 212.207.8010
www.sherlewagner.com



Sherle Wagner FURNITURE continuing a tradition of fine design Sherle Wagner furnishes the home with meticulously crafted and hand finished pieces, to live with and to treasure



FURNITURE

La Nuit

Beds

NIGHT CHEST, DRESSER, DOUBLE DRESSER, AND TALL DRESSER

Armoire: for interior configuration options refer to Price Book

LIBRARY TABLE

VANITIES: REFER TO BATH FIXTURES

Annadale and Rheinlander

Three-Drawer Dresser

Annadale Étagère

Rheinlander Étagère

VANITIES: REFER TO BATH FIXTURES

Bamboo Ming

Beds

NIGHT CHEST, DRESSER, DOUBLE DRESSER, TALL DRESSER

Armoire: for interior configuration options refer to Price Book

Bamboo Ming Floor Mirror

ÉTAGÈRE

LIBRARY TABLE AND DESK

Wall Mirror available: Refer to Price Book

VANITIES: REFER TO BATH FIXTURES

Sоно

Beds: Sleigh, Four-Poster

NIGHT CHEST, TALL DRESSER

Armoire: for interior configuration options refer to Price Book

Étagères Side Tables

MIRRORS: SEE MIRROR COLLECTIONS BELOW

CHAIRS: SEE UPHOLSTERY COLLECTION BELOW

VANITIES: REFER TO BATH FIXTURES

UPHOLSTERY COLLECTION

CHELSEA CHAIR

CARNEGIE CORNER CHAIR

Gramercy Daybed

Lafayette Acorn Stool

Washington Chaise

Madison Chaise

Soho Arm Chair

Soho Side Chair available: Refer to Price Book

MIRROR COLLECTIONS

Fleur de Lis

FLORENTINE

Passaflora

Acanthus

Oakleaf

Soho Beveled: Refer to VANITIES IN BATH FIXTURES

Soho Elliptical Beveled: Refer to VANITIES IN BATH FIXTURES

METAL FRAME MIRRORS: REFER TO ACCESSORIES

Combine the most tasteful design, fine woods beautifully finished by hand, and exclusive Sherle Wagner metal and semiprecious stone adornment, and the result is exactly what you would expect, a timeless FURNITURE collection, created for you in the Sherle Wagner tradition.

The Sherle Wagner FURNITURE line is designed and produced exclusively by us. Unparalleled richness, depth of color and texture are achieved using a hand applied, multi-step process. Many furniture pieces include a choice of wood or stone tops. All METAL parts are made of solid brass or bronze, hand chased and polished, and plated in a choice of sixteen finishes, producing a jewelry quality product enhanced by delicacy of design and detail.

Familiarize yourself with the collections and select your furniture pieces, wood finishes, metal finishes and stone. You will be thrilled with your choices, knowing that everything created by Sherle Wagner grows out of a tradition of elegant design developed to meet your individual tastes and style.

LA NUIT COLLECTION, made of solid hardwood in a selection of finishes. Hand carved pieces are adorned with Rock Crystal Acorns and/or hand chased metal ornaments.

ANNADALE and RHEINLANDER COLLECTIONS, made of solid hardwood in a selection of finishes. Curved front Dressers and distinctive Étagères are outfitted with Sherle Wagner metal parts including drop pulls, claw foot details and decorative casters.

BAMBOO COLLECTION, made of solid hardwood in a selection of finishes. Traditional Faux Bamboo, evocative of the Aesthetic Movement, recreates a mood when the calm beauty of Eastern motifs predominated, complemented by Sherle Wagner's refined Bamboo Ming Pull.

Wood finishes: European Walnut, French Walnut, Bamboo Natural, Bamboo Mahogany, Antique Dutch Metal, Nubian, Red Antique Ming, Black & Red Shinto, Hand Burnished 22k
Stones: Contact a showroom representative for current selections

SOHO COLLECTION, a sleek and contemporary line made spectacular by the inclusion of the Soho Bar Pull made of Rock Crystal and Polished Nickel, available in all Semiprecious Stones in all finishes.

Wood Finishes and Veneers: Black Oak, Chocolate Mahogany, Macassar Ebony and Oak Ceruse Stones: Contact a showroom representative for current selections

UPHOLSTERY COLLECTION, classic in design, can be finished in a choice of Sherle Wagner fine TEXTILES. Each piece, strong enough to stand alone, can be mixed with the rest of the Furniture line to create a harmonious environment.

MIRROR COLLECTION

Fleur de Lis and Bamboo Ming:

Wood finishes: European Walnut, French Walnut, Bamboo Natural, Bamboo Mahogany, Antique Dutch Metal, Nubian, Red Antique Ming, Black and Red Shinto, Hand Burnished 22k

Florentine: Passaflora, Acanthus and Oakleaf Mirrors are available in Florentine Gold or Florentine Silver

Soho: available in several sizes in the standard Soho Finishes

for Metal Frame Mirrors see ACCESSORIES section













La Nuit Library Table 5200TB shown in European Walnut with Rosa Levanto Marble Top

5200BD











Carnegie Corner Chair 5200CNCH

shown in European Walnut with Dutchess County Damask





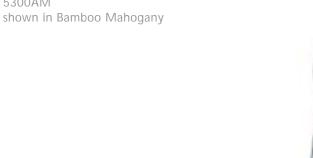
13.5





Bamboo Ming Floor Mirror 5300FMR shown in Bamboo Mahogany available as Wall Mirror 5300MR

Bamboo Ming Armoire 5300AM



Washington Chaise 5900WSCS

shown in Dutchess County Damask



 $\begin{array}{c} \textbf{Bamboo} \ \ \textbf{Ming} \ \ \textbf{Bed} \\ 5300 \text{BD} \\ \text{shown in Bamboo} \ \ \textbf{Mahogany} \end{array}$







Bamboo Ming Library Table

5300TB shown in Bamboo Mahogany with Rosa Levanto Marble Top





SOHO DRESSER 6000DR shown in Black Oak with Rock Crystal Bar Pulls

Soho Armoire

6000AM shown in Chocolate Mahogany with Rock Crystal Bar Pulls





Soho Sleigh Bed

6000SB shown in Black Oak with Brown Leather Straps



Soho Arm Chair

60000AC shown in Black Oak available as Side Chair



Soho Small Side Table

6000RT shown in Macassar Ebony



Soho Large Étagère

6000ET

shown in Chocolate Mahogany



Soho Four-Poster Bed

6000PB shown in Macassar Ebony with Black Leather Straps


FLEUR DE LIS MIRRORS







SHERLE WAGNER INTERNATIONAL
60 East 57th Street
New York, NY 10022
Telephone 212.758.3300
Facsimile 212.207.8010
www.sherlewagner.com



Sherle Wagner TEXTILES
elegant, urbane, and exceptionally luxurious
In silk and cotton, damask and taffeta, Sherle Wagner weaves sophisticated fabrics
as gorgeous to look at as to touch



Textiles

Acorn & Oakleaf

LE JARDIN

SHOWN ON MADISON CHAISE

Damask

SHOWN ON GRAMERCY DAYBED

Piazza

SHOWN ON CHELSEA CHAIR

LAMPAS

SHOWN ON CARNEGIE CORNER CHAIR SHOWN ON SOHO ARM CHAIR

STRIPE

SHOWN ON MADISON CHAISE

Taffeta

SHOWN ON CARNEGIE CORNER CHAIR

Dutchess County Damask

Heavy and Ghost

Sherle Wagner TEXTILES are suitable for wall applications

The Sherle Wagner name has always been synonymous with the finest in design and quality, and our TEXTILE collection certainly reflects this tradition. Magnificent fabrics are loomed by old world weavers exclusively for us. Suitable for upholstery, drapery treatments, wall application and home accents, they are exceptionally appropriate for use on elegant Sherle Wagner furnishings. By using these sophisticated fabrics in a host of imaginative ways, you augment your decor and surround yourself with luxury.







Camel TXAC02





Red TXAC07 Green TXAC06



Silver TXAC08



Acorn & Oakleaf
Blue TXAC01
Cotton 73% Silk 27% Width 51" Repeat 37.5" Pattern also available on Wallpaper and China











Silver TXLJ08

Taupe TXLJ09



LE JARDIN
shown on Madison Chaise in Red TXLJ07
Viscose 78% Silk 22% Width 51" Repeat 51" Pattern also available on Wallpaper and China





Cocoa TXDM04








Red TXDM07

Silver TXDM08



 D_{AMASK} shown on Gramercy Daybed in Camel TXDM02 with Camel Taffeta Trim Cotton 73% Silk 27% Width 51" Repeat 21.5"





Cocoa TXPZ04

Green TXPZ06





Red TXPZ07

Silver TXPZ08



PIAZZA

shown on Chelsea Chair in Camel TXPZ02 with Camel Taffeta Trim Cotton 54% Polyester 38% Silk 8% Width 51" Repeat 7.5"





Cream TXLP03

Cocoa TXLP04





Green TXLP06



Silver TXLP08



Lampas

shown on Carnegie Corner Chair in Taupe TXLP09 with Red Taffeta Trim Cotton 71% Viscose 15% Silk 14% Width 51" Repeat 1.5"






Camel TXST02 Green TXST06






Red TXST07 Silver TXST08



STRIPE
Cocoa TXST04
Cotton 75% Silk 25% Width 51"





Blue TXTF01







Cocoa TXTF04

Green TXTF06





Red TXTF07

Silver TXTF08



Ghost 320-thread count Panna TX1072PN



Ghost 320-thread count White TX1072WT



Heavy 370-thread count Green TX1072GR



Heavy 370-thread count Yellow TX1072YL



SHERLE WAGNER INTERNATIONAL
60 East 57th Street
New York, NY 10022
Telephone 212.758.3300
Facsimile 212.207.8010
www.sherlewagner.com



Sherle Wagner LINENS

from the ends of the earth and beyond the imagination

Egyptian cotton Bed Linens, Izmir cotton Towels, French hand embroidery, Italian stitch work

Sherle Wagner brings home the world's most sumptuous linens



BED LINENS

EGYPTIAN COTTON

LINDENHURST ROSE

100% Egyptian cotton, 700-thread count Sutton Place Stripe Black Label Bamboo Ming Highland Park

Duvet Cover: Twin, Full/Queen, King Flat Sheet: Twin, Full/Queen, King

Fitted Sheet: Twin, Full, Queen, King, California King

Pillow Case: Standard/Queen, King Sham: European, Standard/Queen, King

LINEN

SUMMER GARDEN

100% Linen, 370-thread count, French embroidery

Dutchess County Damask Ghost 100% Linen, 320-thread count

Duvet Cover: Twin, Full/Queen, King Flat Sheet: Twin, Full/Queen, King

Fitted Sheet: Twin, Full, Queen, King, California King

Pillow Case: Standard/Queen, King Sham: European, Standard/Queen, King

Dutchess County Damask Heavy 100% Linen, 370-thread count

Duvet Cover: Twin, Full/Queen, King Sham: European, Standard/Queen, King

SUTTON PLACE STRIPE AND DUTCHESS COUNTY DAMASK yardage available for Bed Skirts

BLANKETS

Quilted Blanket

100% Egyptian Cotton, 700-thread count

Sizes: Full/Queen, King Available in all colors

SILK FLEECE BLANKET

100% Silk Fleece with 100% Silk Charmeuse Trim

Sizes: Full, Queen, King Colors: Black, Gold, Ivory

Fine Down Collection

HALCYON COLLECTION

Comforters

Filled with 800 fill power Siberian goose down. Contained-flow baffle box construction. 1½ high baffle walls with 22" European-style squares. Tick is 51% silk and 49% Egyptian cotton in a 485-thread count sateen weave with braided piping.

Sizes: Full/Queen, King

Pillows

Filled with 800 fill power Siberian goose down. Tick is 51% silk and 49% Egyptian cotton in a 485-thread count sateen weave with braided piping and double-needle stitching.

Sizes: Standard/Queen, King, European Sham

Sussex Collection

Comforters

Filled with 750 fill power Polish goose down. Contained-flow baffle box construction. 1½" high baffle walls with 15" squares. Tick is 100% Egyptian cotton in a smooth 315-thread count sateen weave. The edges are finished with double-needle stitching.

Sizes: Full/Queen, King

Pillows

Filled with 750 fill power Polish goose down. Tick is 100% Egyptian cotton in a smooth 315-thread count sateen weave. The edges are finished with double-needle stitching.

Sizes: Standard/Queen, King, European Sham

BATH LINENS

Sherle Wagner TURKISH TOWELS are thick, dense and oversized. They are 850-gram weight, double loop pile and made of Izmir cotton, grown in Turkey. This is the finest cotton in the world, known for its high rate of absorbency, and we have used it unsparingly to produce truly splendid bath linens.

TURKISH TOWELS

Face Cloth, Hand Towel, Bath Towel, Bath Sheet, Bath Mat and Quilted Bath Mat

Embroidered Turkish Towels

Hand and Bath Towels, designed to be combined with the Turkish Towel Collection

Bamboo Ming

HIGHLAND PARK

SUMMER GARDEN

FINGERTIP TOWELS

Heirloom Fingertip Towels with French embroidery on 100% linen

Loungewear

His

Quilted Robes and Charmeuse Pajamas

HERS

Quilted Robes Charmeuse Pajama sets, Gowns and Robes Paisley Pajama sets and Kimonos opposite: LINDENHURST Rose handstitched appliqué embroidery on 700-thread count Egyptian cotton with hemstitched flange White, Rose, Panna





Italian embroidery on 700-thread count Egyptian cotton with hemstitched flange shown with Sutton Place Stripe, Quilted Blanket, Silk Fleece Charmeuse Blanket on La Nuit bed









Panna

White



Italian embroidery on 700-thread count Egyptian cotton with hemstitched flange shown with Sutton Place Stripe on Bamboo Ming Bed









White

а




Heavy: 370-thread count 100% linen with hemstitched flange Ghost: 320-thread count 100% linen with hemstitched flange shown on SoHo Sleigh Bed

HEAVY

Green








White



French embroidery on 370-thread count 100% linen with hemstitched flange shown with Sutton Place Stripe, Dutchess County Damask Ghost on La Nuit Bed

SUMMER GARDEN







SUTTON PLACE STRIPE AND BLACK LABEL



SUTTON PLACE STRIPE Shadow stripe on 700-thread count Egyptian cotton with hemstitched flange

BLACK LABEL



White



BLACK LABEL Classic embroidery on 700-thread count Egyptian cotton

shown with Silk Fleece Blanket, Quilted Blanket on SoHo Sleigh Bed



Panna



Giada



White




Drome





Rose





850-gram weight double loop pile 100% Izmir cotton available in White, Yellow, Blush, Blue, Drome, Panna, Green



Embroidery on 850-gram weight Turkish Hand and Bath Towels available on Panna, White, Blue, Green, Drome shown on Louis Seize Towel Draper



Embroidery on 850-gram weight Turkish Hand and Bath Towels available on White, Panna, Blue, Green, Drome shown with Bath Mat on Claw Foot Tub in Calcutta marble



Embroidery on 850-gram weight Turkish Hand and Bath Towels available on Drome, White shown with Quilted Bath Mat on Egg & Dart Tub in Rose Aurora marble

FINGERTIP TOWELS







Bamboo

White Rose





Forget-Me-Not









Yellow Rose

Summer Field

Strawberries

Queen Anne's Lace







first page:

Men's Quilted Short Robe available in Black, Ivory and Tarragon sizes: S, M, L

Men's Pajama Set

available in Black, Ivory and Tarragon sizes: S, M, L

Women's Charmeuse Robe available in Pink, Ivory and Tarragon sizes: XS, S, M, L

Women's Charmeuse V-Neck Gown available in Pink, Ivory and Tarragon

not shown:

sizes: XS, S, M, L

Women's Charmeuse Pajama Set available in Pink, Ivory and Tarragon sizes: XS, S, M, L

opposite page:

Women's Paisley Vest & Pant Set available in Primrose, Ivory and Tarragon sizes: XS, S, M, L

Women's Paisley Pajama Set available in Primrose, Ivory and Tarragon sizes: XS, S, M, L

not shown:

Women's Paisley Kimono available in Primrose, Ivory and Tarragon sizes: XS, S, M, L

this page:

Women's Charmeuse Quilted Robe available in Pink, Ivory and Tarragon sizes: XS, S, M, L shown with Charmeuse V-Neck gown

Contact Showroom Representative for availability



SHERLE WAGNER INTERNATIONAL
60 East 57th Street
New York, NY 10022
Telephone 212.758.3300
Facsimile 212.207.8010
www.sherlewagner.com



Sherle Wagner WALLCOVERINGS
fresh and fanciful, exotic and evocative
Motifs of lovely flora and fauna have been gathered up and
cultivated to create the designs for Sherle Wagner
hand screened wallpapers and hand painted tiles



WALLCOVERINGS

WALLPAPER

Paper

Lotus

Acorn & Oakleaf

Le Jardin Damask

Kamalama Lattice

Vinyl

Summer Garden

Ming Blossom

Chinoiserie

Mums

Delft

Poppies

Waterlilies

Artichoke

TILES

CERAMIC

hand decorated to match all china patterns

Semiprecious Stone

for available sizes and stones

please contact a showroom representative

Sherle Wagner TEXTILES are suitable for wall applications

When Sherle Wagner WALLCOVERINGS adorn the walls of your home, the look is alluring and the effect is transforming. The designs, beautiful on their own, also coordinate with Sherle Wagner textiles and hand decorated china patterns, providing for the creation of a fully integrated environment.

The proper rendering of Sherle Wagner patterns on Wallpaper can only be achieved by hand screening in limited batches. The results are definitely worth the effort.

Tiles, painted by hand, also mix and match with china patterns and wall papers. They can be configured in a variety of arrangements to create an entirely individualized effect.

If you prefer the drama of semiprecious stone, we will work with you to plan walls of unparalleled beauty and timelessness. Semiprecious stones can be used exclusively, or combined with marble. Either way, you will be thrilled by the results.





Lotus
Green WLLT02



Lotus
Blue WLLT01







Garnet WLAC01

Greige WLAC02

Sepia WLAC03








Light Blue WLAC04

Blue WLAC06

Taupe WLAC07



Sage WLAC08



ACORN & OAKLEAF
Charcoal WLAC05















Charcoal WLLJ05 Blue WLLJ06 Taupe WLLJ07



Sage WLLJ08



Le Jardin Garnet WLLJ01







Sage WLDM08 Pink WLDM09



Ivory WLDM10



Taupe WLDM07




Damask Blue WLDM06




KAMALAMA CAY STRIPE
Blue WLKS01





Green WLKS03 Sepia WLKS04



Kamalama Cay Lattice
Sepia WLKL04





Green WLKL 03 Blue WLKL01



Summer Garden WL51SG



Ming Blossom
Blue WL18BL








Yellow WL18YW

Brown WL18BR



CHINOISERIE
Green WL60GR






Blue WL60BL Pink WL60PK



Mums Blue WL56BL




Green WL56GR



Delft Wl66DL



Poppies WL69PP



Waterlilies WL109W



Artichoke WL107A




PEACHES III



Delft 66



Mums 56 shown in Green



Mums 56 shown in Blue



SHERLE WAGNER INTERNATIONAL
60 East 57th Street
New York, NY 10022
Telephone 212.758.3300
Facsimile 212.207.8010
www.sherlewagner.com